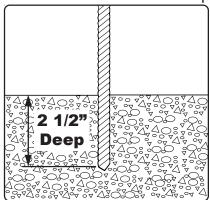
Hilti Concrete Anchor Kit For Homestead Storage Building

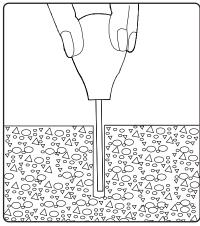
These Hilti Anchoring Bolts are the only bolts approved by Miami-Dade County, Florida to secure the Homestead Storage Building to a concrete slab. To meet Miami-Dade County, Florida approval these Hilti Bolts must be used. Use of any other anchor bolts is not approved by Miami-Dade County.

Hilti Miami-Dade County Acceptance #93-0224.04

- 1. A Concrete Slab Foundation must be constructed as described in the Homestead Manual on Page 3.
- 2. Anchor Bolt locations must be determined as described in the Homestead Manual on Page 12.
- 3. Drill 3/8" holes 2 1/2" deep

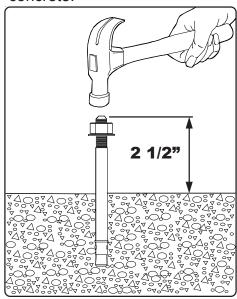


4. Clean holes



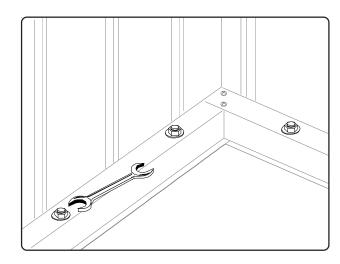
710950499

5. Drive the Kwik Bolt II 2 1/2" into the holes so that 2 1/2" is above the top surface of concrete.



6. Assemble the Storage Building as described in the Homestead Manual. **DO NOT fasten down Floor Frames until Building is assembled.**

7. Anchor down the Storage Building as described in the Homestead Manual. Tighten 2 or 3 turns from the finger tight position to achieve proper anchor setting.



DCAK 65 697.60295	Homestead 65
DCAK 108 697.60296	Homestead 108